

# Investing in Emerging Market equities – an Australian perspective

Presentation to PortfolioConstruction Conference 28 August 2008

Geoff Warren - Director, Capital Markets Research Andrew Lill - Director, Investment Strategy

## Agenda

## A. Nature of emerging markets (Ems): Why include them in your portfolio?

**Geoff Warren - Director, Capital Markets Research** 

#### **B.** Implementation:

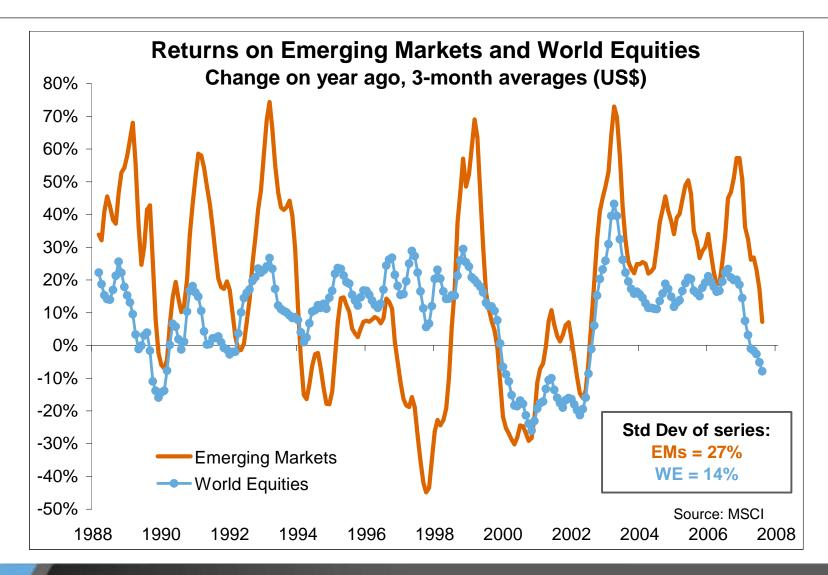
Getting the best out of your EM investment

**Andrew Lill - Director, Investment Strategy** 

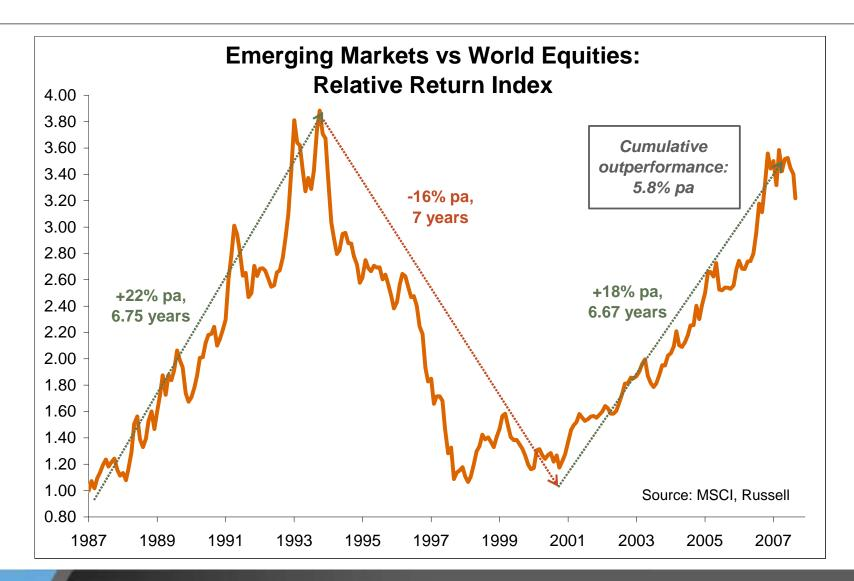
## Part A: Nature of emerging markets

- 1. EMs are a high risk & potentially high expected return equity sub-class (rather than as a diversifier)
- 2. Risk in EMs has multiple dimensions
- 3. A\$ seems to have similar drivers
- 4. High return potential both 'beta' and 'alpha' components

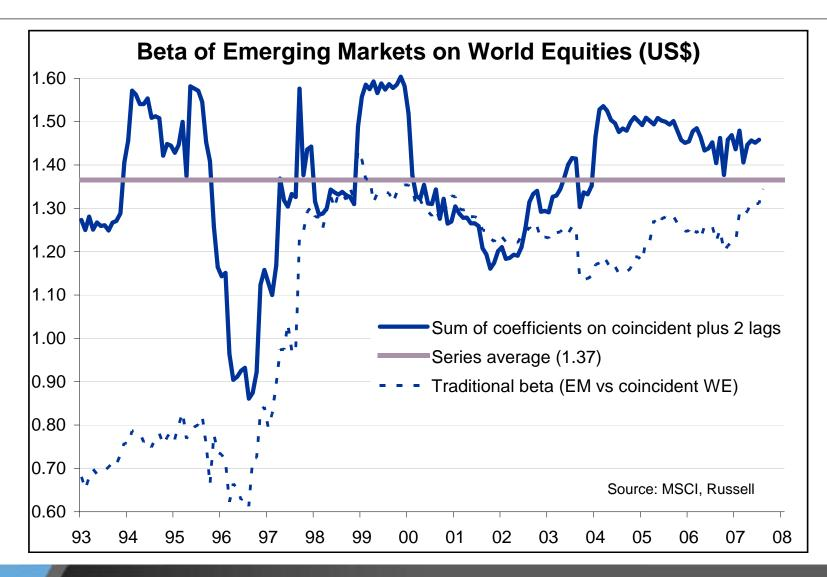
## **Risk dimension #1: Volatility**



## Risk dimension #2: Episodic performance



## Risk dimension #3: High beta



## Risk dimension #4: Cyclical tendencies

#### **Sector Weightings: Emerging Markets vs World**

MSCI Index as at Dec'07	Emerging Markets	World ex. Aust	Over(Under)	
Materials and Processing	21%	9%	12%	
Utilities	15%	9%	6%	
Other Energy	8%	5%	3%	
Integrated Oils	9%	7%	2%	
Financial Services	21%	21%	0%	
<b>Autos and Transportation</b>	3%	4%	-1%	
Technology	8%	9%	-1%	
Other	3%	4%	-1%	
<b>Producer Durables</b>	4%	6%	-2%	
<b>Consumer Staples</b>	3%	<b>7</b> %	-4%	
<b>Consumer Discret, Services</b>	<b>5</b> %	10%	-5%	
<b>Health Care</b>	2%	9%	-7%	
	100%	100%		

Source: MSCI

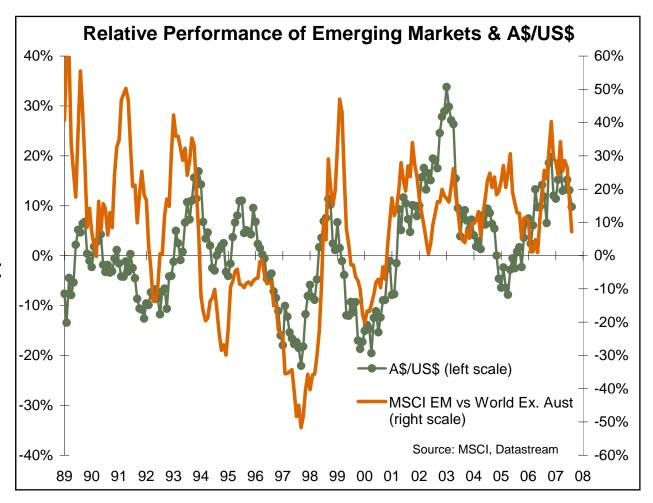
#### Risk dimensions #5 and #6: 'Risk asset' & A\$ link

'Risk assets' tend to be sensitive to:

- Economy
- Liquidity conditions
- Investor risk aversion (or uncertainty)

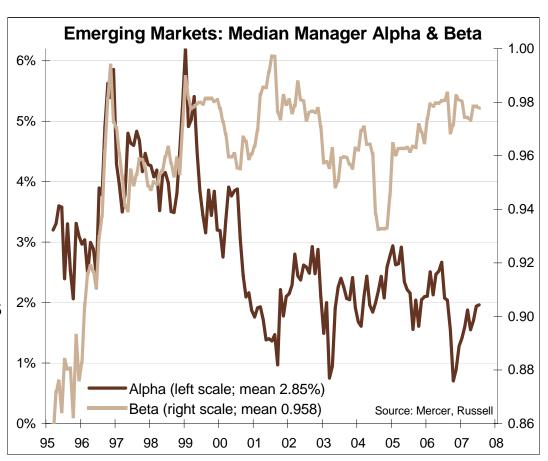
Some notable examples:

- Small caps
- Credit
- Volatility trades (VIX)
- Emerging markets
- A\$ and NZ\$

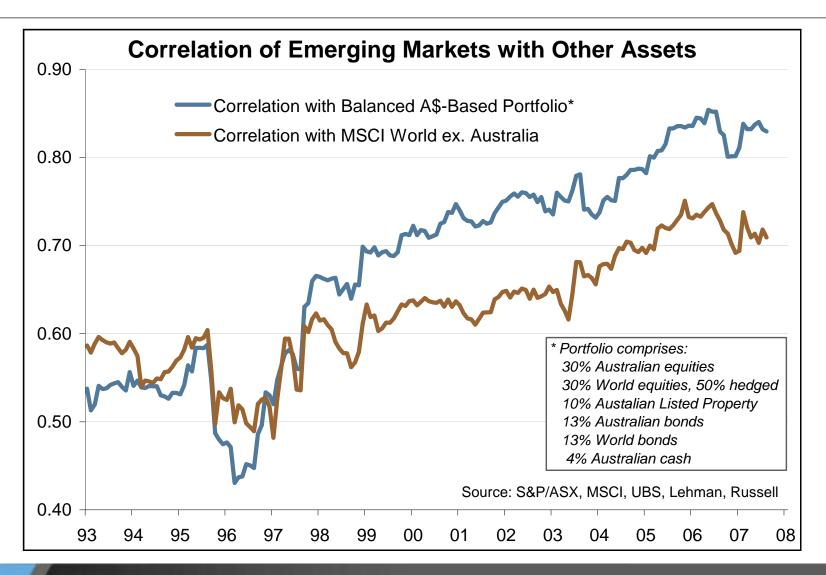


#### **Return sources**

- 1. Risk compensation
  - Equity beta
  - Illiquidity
  - Currency link enhances trade-off in A\$
- 2. Returns from active strategies ('alpha')
  - Relatively inefficient markets
  - Country selection
  - Active returns have been attractive at near 200bps (typical mgt fee ~120bps)

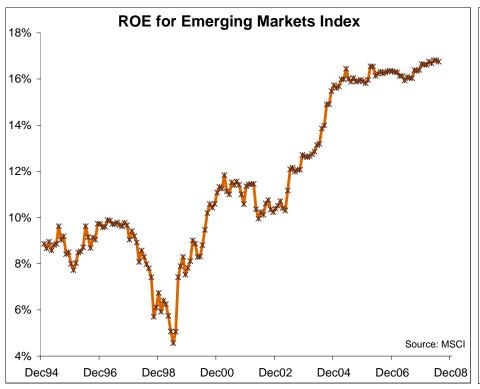


#### Limited diversification benefits



#### **Current outlook: Some considerations**

- Economic prospects, 'decoupling', etc
- Impact from structural reforms
- Valuations





## Why include EMs in your portfolio?

<u>Argument</u>	Judgment	Comment
1a. Return premium	Strong	Compensation for 'global' risk
1b. Correlation with A\$	Strong	Risk reduction mechanism for A\$-based investors
2. Alpha capture	Strong	A) ~2%-3% median manager  B) Low correlation vs other alpha
3. Diversification	Weak	Correlation is relatively high
4. Current outlook	Debatable	Cyclical? Structural? Value?

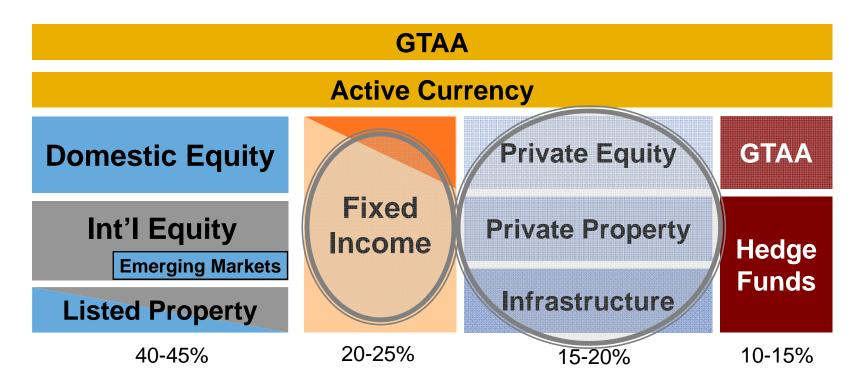
## **Part B**: Implementation

#### **Issues:**

- 1. Setting the EM allocation
- 2. Structuring manager mandates

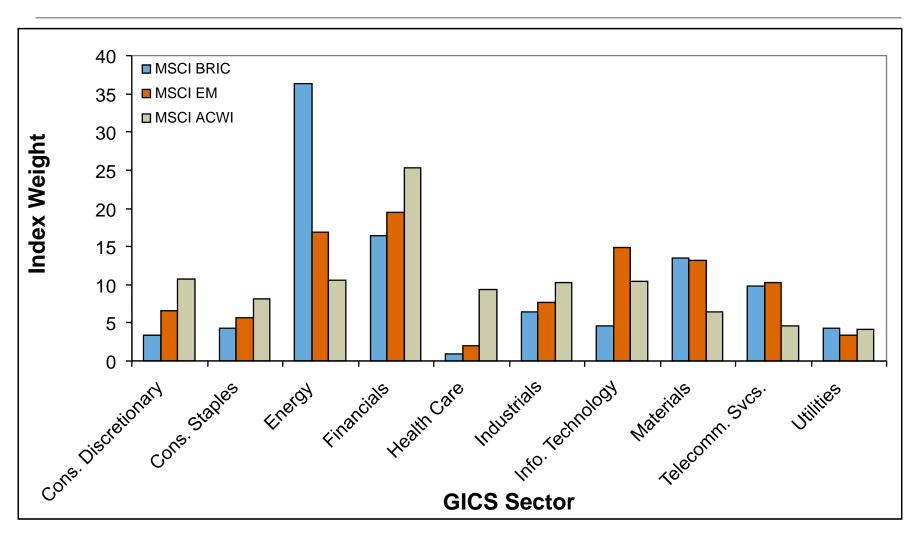
**Q & A** 

## Russell's model for thinking about portfolios



- MSCI benchmark includes only about 830 (or 5%) of the 15,000+ stocks listed on emerging markets stock exchanges
- Earnings of emerging market companies make up over 12% of world's total earnings

#### BRIC – a four country straight jacket



Note: MSCI ACWI refers to All Countries World Index

#### **Exposure to a broad range of emerging markets...**

Country Exposure					
Country	Weight (%)	Country	Weight (%)		
Argentina	0.3	Malaysia	2.8		
Brazil	14.5	Mexico	4.4		
Chile	0.6	Pakistan	0.5		
China	8.8	Peru	0.9		
Colombia	0.3	Philippines	0.6		
Czech Republic	0.7	Poland	0.7		
Egypt	2.5	Russia	9.5		
Hungary	0.4	South Africa	7.3		
India	7.6	Taiwan	8.9		
Indonesia	2.3	Thailand	2.3		
Israel	2.9	Turkey	3.8		
Korea	13.2	Others	3.9		

<sup>\*</sup> Russell's Emerging Markets Fund (Dec'07)

## Implementation options

- Global manager with discretion to time entry/exit
  - Up to 15% of portfolio appropriate
  - Recent examples mutton dressed as lamb
- Specialist manager(s)
  - Location of head office fees
  - Asia ex. bias
- Multi-manager funds
- Don't forget the new frontier!



#### Some key take aways

- Approach emerging markets as a high risk equity investment that offers high returns (rather than as a diversifier)
- Hold cap-weighted exposure in core portfolio, plus consider additional satellite investments for:
  - Times when the outlook is positive
  - More exotic exposures, e.g. frontier markets
- Implement using skilled, specialist managers

#### **Important Information**

Issued by Russell Investment Management Ltd ABN 53 068 338 974, AFS Licence 247185 (RIM). This document provides general information for wholesale investors only and has not prepared having regard to your objectives, financial situation or needs. Before making an investment decision, you need to consider whether this information is appropriate to your objectives, financial situation or needs. This information has been compiled from sources considered to be reliable, but is not guaranteed. Past performance is not a reliable indicator of future performance.

Copyright © 2008 RIM. All rights reserved. This material is proprietary and may not be reproduced, transferred, or distributed in any form without prior written permission from RIM.



#### Let's start thinking about...

#### This session was:

- 1. awful
- 2. mediocre
- 3. good
- 4. excellent

Gizmos brought to you by





## CONFERENCE



Let's start thinking about...

#### This session was:

- 1. awful
- 2. mediocre
- 3. good
- 4. excellent

Gizmos brought to you by





CONFERENCE